

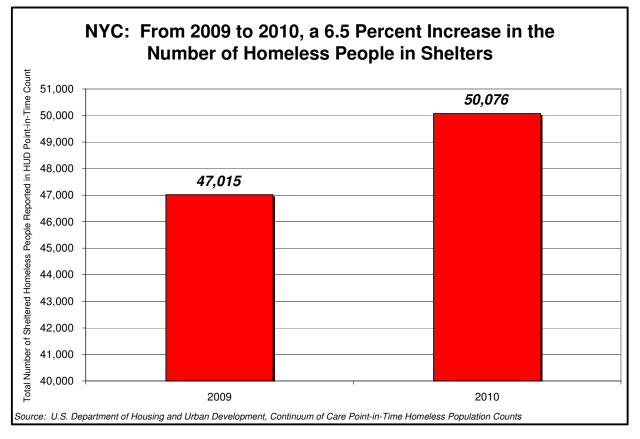
BRIEFING PAPER

New Federal Data Confirms Rising Homeless Population in New York

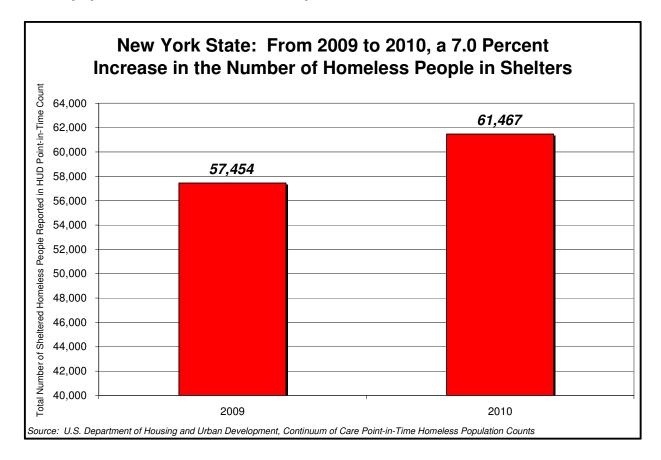
April 26, 2011 By Patrick Markee, Senior Policy Analyst

The U.S. Department of Housing and Urban Development (HUD) has released new data confirming the rising number of homeless people in New York. The new data show that *homelessness worsened significantly between 2009 and 2010 in New York City and throughout the rest of the state.* In particular, the *number of homeless New York families with children rose sharply*.

The newly-released HUD data echoes the findings of Coalition for the Homeless' "State of the Homeless 2011" report, released earlier this month. Analyzing City data, the "State of the Homeless" report found that **both the number of New Yorkers experiencing homelessness and the New York City municipal homeless shelter population rose dramatically over the past year and reached all-time record highs**. As we noted in that report, **persistently high unemployment and the continuing loss of low-cost rental housing are major factors behind the rise in New York homelessness, along with the failures of Mayor Bloomberg's policies which deny Federal housing assistance to homeless people**.

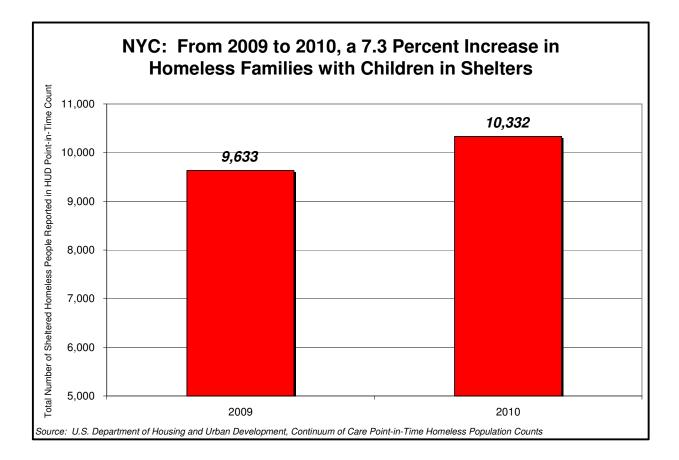


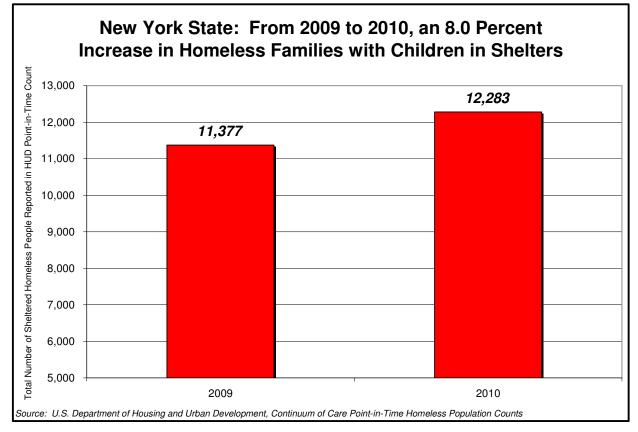
The HUD data is on the one hand more comprehensive than City data about the municipal shelter system – it includes additional shelter populations such as domestic violence survivors and homeless youth – and on the other hand more limited, because it is drawn from single-night counts in the winter months of each year. Nevertheless, the *new HUD data clearly shows that the homeless population in both New York City and the rest of the state is on the rise*.



Below and in the accompanying charts and table are the key findings of the newly-released HUD data about New York homelessness:

- Between 2009 and 2010, the *number of homeless people in New York City shelters increased by 6.5 percent*.
- Over the same period, the *number of homeless people in shelters throughout New York state rose by 7.0 percent*.
- Between 2009 and 2010, the *number of homeless families with children rose at a faster rate both in New York City and statewide*.
- In New York City, the number of homeless families with children increased by 7.3 percent.
- In New York state, the *number of homeless families with children increased by 8.0 percent*.





FEDERAL POINT-IN-TIME HOMELESS POPULATION DATA FOR NEW YORK, 2009-2010

(Source: U.S. Department of Housing and Urban Development, Continuum of Care Homelessness Assistance Programs)

| NEW YORK CIT | Υ | | | | |
|--------------|--|---|--|--|--|
| Persons | | | Households | | |
| | | Sheltered | | | |
| | Sheltered | Persons in | | | Sheltered |
| | Persons in | Households with | | Sheltered | Households with |
| Total | Households with | Adults and | Total | Households with | Adults and |
| Sheltered | Only Individuals | Children | Sheltered | Only Individuals | Children |
| 47,015 | 15,860 | 31,155 | 24,059 | 14,426 | 9,633 |
| 50,076 | 16,881 | 33,195 | 25,749 | 15,417 | 10,332 |
| 6.5% | 6.4% | 6.5% | 7.0% | 6.9% | 7.3% |
| NEW YORK ST | ATE | | | | |
| Persons | Households | | | | |
| | | Sheltered | | | |
| | Sheltered | Persons in | | | Sheltered |
| | Persons in | Households with | | Sheltered | Households with |
| Total | Households with | Adults and | Total | Households with | Adults and |
| Sheltered | Only Individuals | Children | Sheltered | Only Individuals | Children |
| 57,454 | 21,005 | 36,449 | 30,924 | 19,547 | 11,377 |
| 61,467 | 22,292 | 39,175 | 32,980 | 20,697 | 12,283 |
| | | | | | |
| | Persons Total Sheltered 47,015 50,076 6.5% NEW YORK STA Persons Total Sheltered 57,454 | Sheltered Persons in Total Households with Sheltered Only Individuals 47,015 15,860 50,076 16,881 6.5% 6.4% NEW YORK STATE Persons Sheltered Persons in Total Households with Sheltered Only Individuals 57,454 21,005 | PersonsSheltered Sheltered Sheltered Persons in Persons in Households with Adults and ShelteredTotalHouseholds with Households withAdults and ShelteredShelteredOnly IndividualsChildren47,01515,86031,15550,07616,88133,1956.5%6.4%6.5%Sheltered Sheltered Sheltered Sheltered Sheltered Persons in Persons in Households with Adults and ShelteredTotalHouseholds with Adults and ShelteredAdults and Sheltered57,45421,00536,449 | PersonsHouseholdsShelteredShelteredShelteredPersons inPersons in Households withPersons in Households withTotal Households withAdults andShelteredOnly IndividualsChildrenSheltered47,01515,86031,15524,05950,07616,88133,19525,7496.5%6.4%6.5%7.0%NEW YORK STATEShelteredPersonsShelteredShelteredPersons inPersons in Households withAdults andTotal Households withAdults andTotal Households withAdults andShelteredShelteredShelteredPersons inSheltered | PersonsHouseholdsPersonsSheltered Persons in Persons in Households withSheltered ShelteredTotal Neuseholds withAdults andTotal Households withSheltered Only IndividualsChildrenSheltered Only Individuals47,01515,86031,15524,05947,01515,86031,15524,05947,01516,88133,19525,7496.5%6.4%6.5%7.0%6.9%NEW YORK STATE PersonsHouseholds with Persons in Households with Persons in Households with Adults andSheltered ShelteredTotal |

<u>Note on the data sources</u>: Since 2005 the U.S. Department of Housing and Urban Development (HUD) has collected point-in-time – i.e., single-night – counts and estimates of homeless populations from states and localities receiving Federal homelessness assistance funds pursuant to the McKinney-Vento Act. HUD gathers the data from local entities which administer the homelessness assistance grants, called Continuum of Care Homelessness Assistance Programs.

The homelessness population reports can be found at the HUD Homeless Resource Exchange website here: <u>http://www.hudhre.info/index.cfm</u>. Coalition for the Homeless has posted recent reports for New York City and state on our website here: <u>http://www.coalitionforthehomeless.org/pages/nyc-homeless-shelter-census-reports</u>.

As noted above, the HUD homeless population data is more comprehensive than City homeless data generally used in news reports as well as in Coalition for the Homeless' reports. City homeless data is usually restricted to homeless shelters administered by the NYC Department of Homeless Services, and has the advantage of being consistently reported over nearly three decades. See a note on City of New York homelessness data here: http://www.coalitionforthehomeless.org/pages/basic-facts-about-homelessness-new-york-city-data-and-charts.

In contrast, the HUD data includes homeless people residing in shelters administered by other City agencies, including shelters for homeless youth administered by the NYC Department of Youth and Community Development, shelters for domestic violence survivors administered by the NYC Human Resources Administration, and shelters for homeless people living with HIV/AIDS

administered by that same agency. However, the HUD data is limited due to the fact that it is only a point-in-time snapshot of the homeless population.

Note that the HUD reports also include estimates of unsheltered homeless populations. Coalition for the Homeless and others have long been critical of the City's methods of estimating New York City's unsheltered homeless population. We believe the City estimates severely understate the true dimensions of the unsheltered homeless population, and for that reason we have not included the HUD data on unsheltered homeless populations in this analysis. Please see a discussion of the flaws of the City's unsheltered homeless estimates here: http://www.coalitionforthehomeless.org/pages/undercounting-the-homeless-2010.

For more information please visit our website: <u>www.coalitionforthehomeless.org</u>.