Coalition for the Homeless New Clients by Zip Code (2011)



This map shows where the 5,539 new Coalition clients came from by zip code in 2011. The concentration is indicated by the shades of green, with yellow representing the lowest concentration, and dark green representing the highest concentration of 55 or more.

QHSR All Counties Summed By Question

-		ummed by Question		Apr 11	Jul 11	Oct 11
County	Ques	Total Each County		-		
01 ALBANY	1	Total Families	74	<i>75</i>	<i>65</i>	111
	2a	# in hotel/motel	50	51	42	87
	2b	# in emergency shelters	24	24	23	24
	2c	# in emergency apts.	0	0	0	0
	2d	# in room & board	0	0	0	0
	2e	# in other accommodations	0	0	0	0
	3	# of Families housed > 6 mo.	1	0	0	0
	4	# of Families w/ THA discontinued	0	1	2	0
	5	# of Families to outside dist.	0	0	0	0
	6	Total Single Adults	252	232	239	232
	6a	# of homeless males	221	202	204	190
	6b	# of homeless females	31	30	35	42
	7a	# in hotel/motel	10	9	9	23
	7b	# in emergency shelters	242	223	230	209
	7c	# in emergency apts.	0	0	0	0
	7d	# in room & board	0	0	0	0
	7e	# in other accommodations	0	0	0	0
	8	# of Singles w/ THA discontinued	9	28	35	37
	9	# of Singles to outside dist.	0	0	0	0
02 ALLEGANY	1	Total Families	0	0	0	1
	2a	# in hotel/motel	0	0	0	1
	2b	# in emergency shelters	0	0	0	0
	2c	# in emergency apts.	0	0	0	0
	2d	# in room & board	0	0	0	0
	2e	# in other accommodations	0	0	0	0
	3	# of Families housed > 6 mo.	0	0	0	0
	4	# of Families w/ THA discontinued	0	0	0	0
	5	# of Families to outside dist.	0	0	0	0
	6	Total Single Adults	10	8	7	<i>5</i>
	6a	# of homeless males	7	6	4	4
	6b	# of homeless females	3	2	3	1
	7a	# in hotel/motel	10	8	7	5
	7b	# in emergency shelters	0	0	0	0
	7c	# in emergency apts.	0	0	0	0
	7d	# in room & board	0	0	0	0
	7e	# in other accommodations	0	0	0	0
	8	# of Singles w/ THA discontinued	0	0	0	2
	9	# of Singles to outside dist.	0	0	0	0
03 BROOME	1	Total Families	3	2	4	
	2a	# in hotel/motel	2	1	3	
	2b	# in emergency shelters	1	1	1	
	2c	# in emergency apts.	0	0	0	
	2d	# in room & board	0	0	0	
	2e	# in other accommodations	0	0	0	
	3	# of Families housed > 6 mo.	0	0	0	
	4	# of Families w/ THA discontinued	0	0	0	
	5	# of Families to outside dist.	0	0	0	

	6	Total Single Adults	<i>28</i>	24	<i>37</i>	
	6a	# of homeless males	17	16	28	
	6b	# of homeless females	11	8	9	
	7a	# in hotel/motel	8	12	9	
	7b	# in emergency shelters	20	12	28	
	7c	# in emergency apts.	0	0	0	
	7d	# in room & board	0	0	0	
	7e	# in other accommodations	0	0	0	
	8	# of Singles w/ THA discontinued	0	2	0	
	9	# of Singles to outside dist.	0	0	0	
04 CATTARAUGUS	1	Total Families	3	1	9	<i>3</i>
	2a	# in hotel/motel	0	0	1	0
	2b	# in emergency shelters	3	1	4	3
	2c	# in emergency apts.	0	0	0	0
	2d	# in room & board	0	0	0	0
	2e	# in other accommodations	0	0	4	0
	3	# of Families housed > 6 mo.	0	0	0	0
	4	# of Families w/ THA discontinued	0	0	0	0
	5	# of Families to outside dist.	0	0	0	0
	6	Total Single Adults	1	9	8	9
	6a	# of homeless males	0	6	2	5
	6b	# of homeless females	1	3	6	4
	7a	# in hotel/motel	0	3	0	1
	7b	# in emergency shelters	0	2	3	4
	7c	# in emergency sherers # in emergency apts.	0	0	2	0
	7d	# in room & board	1	0	0	0
	7u 7e	# in other accommodations	0	4	3	4
	8	# of Singles w/ THA discontinued	1	0	0	0
	9	# of Singles to outside dist.	0	0	0	0
05 CAYUGA	1		<i>5</i>	3	13	
	2a	Total Families # in hotel/motel	5	3	7	
	2b	# in notelymotel # in emergency shelters	0	0	2	
	2c	# in emergency sherers # in emergency apts.	0	0	4	
	2d	# in room & board	0	0	0	
	2e	# in other accommodations	0	0	0	
	3	# of Families housed > 6 mo.	0	0	0	
	4	# of Families w/ THA discontinued	0	1	0	
	5	# of Families wy The discontinued # of Families to outside dist.	0	0	0	
	6		8	7	24	
		# of homeless males				
	6a		7	6	20	
	6b	# of homeless females	1	1	4	
	7a	# in hotel/motel	2	3	9	
	7b	# in emergency shelters	6	4	15	
	7c	# in emergency apts. # in room & board	0	0	0	
	7d		0	0	0	
	7e	# in other accommodations	0	0	0	
	8	# of Singles w/ THA discontinued	2	3	0	
OC CUALITATIONA	9	# of Singles to outside dist.	0	0	0	
06 CHAUTAUQUA	1	Total Families	34	25	<i>25</i>	
	2a	# in hotel/motel	9	4	5	
	2b	# in emergency shelters	19	17	18	

	2c	# in emergency apts.	6	4	2	
	2d	# in room & board	0	0	0	
	2e	# in other accommodations	0	0	0	
	3	# of Families housed > 6 mo.	0	0	0	
	4	# of Families w/ THA discontinued	0	0	0	
	5	# of Families to outside dist.	0	0	0	
	6	Total Single Adults	22	25	18	
	6a	# of homeless males	1	3	4	
	6b	# of homeless females	21	22	14	
	7a	# in hotel/motel	5	5	5	
	7b	# in emergency shelters	17	20	13	
	7c	# in emergency apts.	0	0	0	
	7d	# in room & board	0	0	0	
	7e	# in other accommodations	0	0	0	
	8	# of Singles w/ THA discontinued	0	0	0	
	9	# of Singles to outside dist.	0	0	0	
07 CHEMUNG	1	Total Families	4	2	2	0
	2a	# in hotel/motel	4	1	2	0
	2b	# in emergency shelters	0	1	0	0
	2c	# in emergency apts.	0	0	0	0
	2d	# in room & board	0	0	0	0
	2u 2e	# in other accommodations	0	0	0	0
	3	# of Families housed > 6 mo.	0	0	0	0
	4	# of Families w/ THA discontinued	0	0	0	0
	5	# of Families wy THA discontinued # of Families to outside dist.	0	0	0	
	6		11	10	10	<i>0</i>
		Total Single Adults				
	6a	# of homeless males	6	6	5	4
	6b	# of homeless females	5	4	5	3
	7a	# in hotel/motel	0	0	0	0
	7b	# in emergency shelters	11	10	10	7
	7c	# in emergency apts.	0	0	0	0
	7d	# in room & board	0	0	0	0
	7e	# in other accommodations	0	0	0	0
	8	# of Singles w/ THA discontinued	0	0	0	0
	9	# of Singles to outside dist.	0	0	0	0
08 CHENANGO	1	Total Families	0	2	1	
	2a	# in hotel/motel	0	2	0	
	2b	# in emergency shelters	0	0	0	
	2c	# in emergency apts.	0	0	0	
	2d	# in room & board	0	0	0	
	2e	# in other accommodations	0	0	1	
	3	# of Families housed > 6 mo.	0	0	0	
	4	# of Families w/ THA discontinued	0	0	0	
	5	# of Families to outside dist.	0	0	0	
	6	Total Single Adults	2	3	2	
	6a	# of homeless males	2	2	1	
	6b	# of homeless females	0	1	1	
	7a	# in hotel/motel	2	3	2	
	7b	# in emergency shelters	0	0	0	
	7c	# in emergency apts.	0	0	0	
	7d	# in room & board	0	0	0	

	7e	# in other accommodations	0	0	0	
	8	# of Singles w/ THA discontinued	0	0	0	
	9	# of Singles to outside dist.	0	0	0	
09 CLINTON	1	Total Families	13	19	32	18
	2a	# in hotel/motel	9	13	23	12
	2b	# in emergency shelters	0	0	0	0
	2c	# in emergency apts.	0	0	0	0
	2d	# in room & board	0	0	0	0
	2e	# in other accommodations	4	6	9	6
	3	# of Families housed > 6 mo.	3	4	4	2
	4	# of Families w/ THA discontinued	1	0	0	1
	5	# of Families to outside dist.	0	0	0	0
	6	Total Single Adults	73	108	94	<i>76</i>
	6a	# of homeless males	52	75	64	46
	6b	# of homeless females	21	33	30	30
	7a	# in hotel/motel	69	102	85	68
	7b	# in emergency shelters	0	0	0	0
	7c	# in emergency apts.	0	0	0	0
	7d	# in room & board	0	0	0	0
	7e	# in other accommodations	4	6	9	8
	8	# of Singles w/ THA discontinued	4	4	5	12
	9	# of Singles to outside dist.	0	0	0	0
10 COLUMBIA	1	Total Families	11	7	8	
	2a	# in hotel/motel	11	7	8	
	2b	# in emergency shelters	0	0	0	
	2c	# in emergency apts.	0	0	0	
	2d	# in room & board	0	0	0	
	2e	# in other accommodations	0	0	0	
	3	# of Families housed > 6 mo.	2	0	1	
	4	# of Families w/ THA discontinued	0	0	0	
	5	# of Families to outside dist.	7	0	4	
	6		45	<i>39</i>	37	
	1	# of homeless males				
	6a 6b	# of homeless finales # of homeless females	32 13	33	26 11	
	7a	# in hotel/motel	45	<i>6</i>	37	
	7a 7b	# in emergency shelters	0	0	0	
	7c		0	0	0	
	7d	# in emergency apts. # in room & board	0	0	0	
	7u 7e	# in other accommodations	0	0	0	
	8	# of Singles w/ THA discontinued	4	3	12	
	9	# of Singles to outside dist.	13	5	15	
11 CORTLAND	1		15	<i>3</i>	3	2
	2a	Total Families # in hotel/motel	1	3	3	2
	2b	# in emergency shelters	0	0	0	0
	2c	# in emergency shellers # in emergency apts.	0	0	0	0
	2d	# in room & board	0	0	0	0
	2e	# in other accommodations	0	0	0	0
	3	# of Families housed > 6 mo.	1	0	0	0
	4	# of Families w/ THA discontinued	0	0	0	0
	5	# of Families wy THA discontinued # of Families to outside dist.	0	0	0	0
	6		<i>3</i>	12	8	7
	U	Total Single Adults		12		

	6a	# of homeless males	3	9	6	5
	6b	# of homeless females	0	3	2	2
	7a	# in hotel/motel	0	9	7	7
	7b	# in emergency shelters	0	0	0	0
	7c	# in emergency apts.	0	0	0	0
	7d	# in room & board	0	0	0	0
	7e	# in other accommodations	3	3	1	0
	8	# of Singles w/ THA discontinued	1	2	1	2
	9	# of Singles to outside dist.	0	0	0	0
12 DFI AWARF	1		2	1	1	0
12 DEB IWINE	2a	Total Families # in hotel/motel	0	0	0	0
	_	<u> </u>		-	-	
	2b	# in emergency shelters	2	1	1	0
	2c	# in emergency apts.	0	0	0	0
	2d	# in room & board	0	0	0	0
	2e	# in other accommodations	0	0	0	0
	3	# of Families housed > 6 mo.	0	0	0	0
	4	# of Families w/ THA discontinued	0	0	0	0
	5	# of Families to outside dist.	0	0	0	0
	6	Total Single Adults	8	6	8	3
	6a	# of homeless males	6	3	7	3
	6b	# of homeless females	2	3	1	0
	7a	# in hotel/motel	0	0	0	0
	7b	# in emergency shelters	8	6	8	3
	7c	# in emergency apts.	0	0	0	0
	7d	# in room & board	0	0	0	0
	7e	# in other accommodations	0	0	0	0
	8	# of Singles w/ THA discontinued	2	1	2	0
	9	# of Singles to outside dist.	0	0	0	0
13 DUTCHESS	1	Total Families	32	29	28	28
	2a	# in hotel/motel	32	29	28	28
	2b	# in emergency shelters	0	0	0	0
	2c	# in emergency apts.	0	0	0	0
	2d	# in room & board	0	0	0	0
	2e	# in other accommodations	0	0	0	0
	3	# of Families housed > 6 mo.	1	3	1	0
	4	# of Families w/ THA discontinued	0	1	0	0
	5	# of Families to outside dist.	0	0	0	0
	6	Total Single Adults	26	<i>28</i>	31	<i>29</i>
	6a	# of homeless males	19	19	17	21
	6b	# of homeless females	7	9	14	8
	7a	# in hotel/motel	7	7	12	15
	7b	# in emergency shelters	11	16	13	8
	7c	# in emergency apts.	0	0	0	0
	7d	# in room & board	0	0	0	0
	7e	# in other accommodations	8	5	6	6
	8	# of Singles w/ THA discontinued	0	2	3	2
	9	# of Singles to outside dist.	0	0	0	0
14 ERIE	1	Total Families	30	32	40	44
	2a	# in hotel/motel	2	3	5	5
	2b	# in emergency shelters	28	29	35	39
	2c	# in emergency shelters # in emergency apts.	0	0	0	0
	20	# III emergency apts.	U	U	U	U

	2d	# in room & board	0	0	0	0
	2e	# in other accommodations	0	0	0	0
	3	# of Families housed > 6 mo.	0	0	0	0
	4	# of Families w/ THA discontinued	0	0	0	0
	5	# of Families to outside dist.	2	1	3	2
	6	Total Single Adults	56	45	51	<i>51</i>
	6a	# of homeless males	40	24	17	23
	6b	# of homeless females	16	21	34	28
	7a	# in hotel/motel	0	1	1	2
	7b	# in emergency shelters	56	44	50	49
	7c	# in emergency apts.	0	0	0	0
	7d	# in room & board	0	0	0	0
	7e	# in other accommodations	0	0	0	0
	8	# of Singles w/ THA discontinued	4	1	3	3
	9	# of Singles to outside dist.	0	1	2	1
15 ESSEX	1	Total Families	4	6	3	3
	2a	# in hotel/motel	4	6	1	3
	2b	# in emergency shelters	0	0	2	0
	2c	# in emergency apts.	0	0	0	0
	2d	# in room & board	0	0	0	0
	2e	# in other accommodations	0	0	0	0
	3	# of Families housed > 6 mo.	0	0	0	0
	4	# of Families w/ THA discontinued	0	0	0	0
	5	# of Families to outside dist.	0	0	2	1
	6	Total Single Adults	16	25	25	10
	6a	# of homeless males	13	15	17	6
	6b	# of homeless females	3	10	8	4
	7a	# in hotel/motel	16	25	25	10
	7b	# in emergency shelters	0	0	0	0
	7c	# in emergency apts.	0	0	0	0
	7d	# in room & board	0	0	0	0
	7e	# in other accommodations	0	0	0	0
	8	# of Singles w/ THA discontinued	0	1	5	3
	9	# of Singles to outside dist.	0	0	0	0
16 FRANKLIN	1		7	3	8	
10 TTO WINLEY		Total Families				
	2a 2b	# in hotel/motel	2 0	0	3	
	20 2c	# in emergency shelters # in emergency apts.	3	0	0	
	2d	# in room & board	0	0	1	
	2u 2e	# in other accommodations	2	1	4	
	3	# of Families housed > 6 mo.	0	0	0	
	4	# of Families w/ THA discontinued	0	0	2	
	5	# of Families to outside dist.	0	0	0	
	6		17	25	26	
		# of homeless males			12	
	6a 6b	# of nomeless males # of homeless females	9	22 3		
	7a		3		3	
		# in hotel/motel		22		
	7b 7c	# in emergency shelters	0	1	2	
	7c 7d	# in emergency apts. # in room & board	3	0	2	
	7a 7e	# in room & board # in other accommodations	10	2	19	
	/e	# in other accommodations	10	2	19	

	8	# of Singles w/ THA discontinued	2	0	8	
	9	# of Singles to outside dist.	0	0	0	
17 FULTON	1	Total Families	3	0	3	
	2a	# in hotel/motel	1	0	0	
	2b	# in emergency shelters	1	0	0	
	2c	# in emergency apts.	1	0	1	
	2d	# in room & board	0	0	1	
	2e	# in other accommodations	0	0	1	
	3	# of Families housed > 6 mo.	0	0	0	
	4	# of Families w/ THA discontinued	15	0	0	
	5	# of Families to outside dist.	0	0	0	
	6	Total Single Adults	6	1	2	
	6a	# of homeless males	4	1	2	
	6b	# of homeless females	2	0	0	
	7a	# in hotel/motel	2	1	2	
	7b	# in emergency shelters	1	0	0	
	7c	# in emergency apts.	1	0	0	
	7d	# in room & board	0	0	0	
	7e	# in other accommodations	2	0	0	
	8	# of Singles w/ THA discontinued	20	0	5	
	9	# of Singles to outside dist.	0	1	0	
18 GENESEE	1	Total Families	1	5	5	11
	2a	# in hotel/motel	1	5	5	9
	2b	# in emergency shelters	0	0	0	0
	2c	# in emergency apts.	0	0	0	0
	2d	# in room & board	0	0	0	0
	2e	# in other accommodations	0	0	0	2
	3	# of Families housed > 6 mo.	0	0	0	0
	4	# of Families w/ THA discontinued	0	0	0	0
	5	# of Families to outside dist.	0	0	0	0
	6	Total Single Adults	6	17	13	8
	6a	# of homeless males	5	16	11	8
	6b	# of homeless females	1	1	2	0
	7a	# in hotel/motel	2	1	0	0
	7b	# in emergency shelters	0	0	0	0
	7c	# in emergency apts.	0	0	0	0
	7d	# in room & board	0	0	0	0
	7e	# in other accommodations	4	16	13	8
	8	# of Singles w/ THA discontinued	0	0	0	0
	9	# of Singles to outside dist.	0	0	1	0
19 GREENE	1	Total Families	5	<i>10</i>	3	3
	2a	# in hotel/motel	5	10	3	3
	2b	# in emergency shelters	0	0	0	0
	2c	# in emergency apts.	0	0	0	0
	2d	# in room & board	0	0	0	0
	2e	# in other accommodations	0	0	0	0
	3	# of Families housed > 6 mo.	0	2	1	0
	4	# of Families w/ THA discontinued	0	0	0	0
	5	# of Families to outside dist.	0	0	0	0
	6	Total Single Adults	33	<i>17</i>	21	<i>18</i>
		# of homeless males				

	6b	# of homeless females	11	5	6	5
	7a	# in hotel/motel	33	17	21	18
	7b	# in emergency shelters	0	0	0	0
	7c	# in emergency apts.	0	0	0	0
	7d	# in room & board	0	0	0	0
	7e	# in other accommodations	0	0	0	0
	8	# of Singles w/ THA discontinued	0	2	0	0
	9	# of Singles to outside dist.	0	0	0	0
20 HAMILTON	1	Total Families	0	0	0	0
	2a	# in hotel/motel	0	0	0	0
	2b	# in emergency shelters	0	0	0	0
	2c	# in emergency apts.	0	0	0	0
	2d	# in room & board	0	0	0	0
	2e	# in other accommodations	0	0	0	0
	3	# of Families housed > 6 mo.	0	0	0	0
	4	# of Families w/ THA discontinued	0	0	0	0
	5	# of Families wy The discontinued # of Families to outside dist.	0	0	0	0
	6		0	1	3	0
		Total Single Adults				
	6a	# of homeless males	0	0	1	0
	6b	# of homeless females	0	1	2	0
	7a	# in hotel/motel	0	1	3	0
	7b	# in emergency shelters	0	0	0	0
	7c	# in emergency apts.	0	0	0	0
	7d	# in room & board	0	0	0	0
	7e	# in other accommodations	0	0	0	0
	8	# of Singles w/ THA discontinued	0	0	0	0
	9	# of Singles to outside dist.	0	0	0	0
21 HERKIMER	1	Total Families	1	0	1	3
	2a	# in hotel/motel	0	0	0	0
	2b	# in emergency shelters	1	0	1	2
	2c	# in emergency apts.	0	0	0	0
	2d	# in room & board	0	0	0	0
	2e	# in other accommodations	0	0	0	1
	3	# of Families housed > 6 mo.	0	0	0	0
	4	# of Families w/ THA discontinued	0	0	0	0
	5	# of Families to outside dist.	0	0	0	0
	6	Total Single Adults	2	0	1	1
	6a	# of homeless males	1	0	1	1
	6b	# of homeless females	1	0	0	0
	7a	# in hotel/motel	0	0	1	0
	7b	# in emergency shelters	0	0	0	0
	7c	# in emergency apts.	0	0	0	0
	7d	# in room & board	0	0	0	0
	7e	# in other accommodations	2	0	0	1
	8	# of Singles w/ THA discontinued	0	0	0	0
	9	# of Singles to outside dist.	0	0	0	0
22 JEFFERSON	1	Total Families	0	0	3	
	2a	# in hotel/motel	0	0	0	
	2b	# in emergency shelters	0	0	3	
	2c	# in emergency apts.	0	0	0	
	2d	# in room & board	0	0	0	
	Zu	# III TOOTH & DOORU	U	U	U	

2e 3 4 5 6	# in other accommodations # of Families housed > 6 mo. # of Families w/ THA discontinued	0 0	0	0	
4 5 6		-		U	
5	" of Farmics W/ Trix discontinued		0	1	
6	# of Families to outside dist.	0	0	0	
		<i>5</i>	4	14	
	# of homeless males	3	3	9	
6b	# of homeless females	2	1	5	
7a	# in hotel/motel	5	3	10	
7a 7b	# in emergency shelters	0	1	4	
76 7c	# in emergency apts.	0	0	0	
7d	# in room & board	0	0	0	
7d 7e	# in other accommodations	0	0	0	
8	# of Singles w/ THA discontinued	2	2	4	
9	# of Singles to outside dist.	0	0	0	
23 LEWIS 1		0	0	0	
	Total Families				
2a	# in hotel/motel	0	0	0	
2b	# in emergency shelters	0	0	0	
2c 2d	# in emergency apts. # in room & board	0	0	0	
	# in other accommodations	-	0	0	
2e	# in other accommodations # of Families housed > 6 mo.	0	0	0	
3		0	0	0	
4	# of Families w/ THA discontinued # of Families to outside dist.	-	0	0	
5		0	0	0	
	Total Single Adults	6	1	0	
6a	# of homeless males	3	0	0	
6b	# of homeless females	3	1	0	
7a	# in hotel/motel	3	1	0	
7b	# in emergency shelters	0	0	0	
7c	# in emergency apts.	0	0	0	
7d	# in room & board	1	0	0	
7e	# in other accommodations	2	0	0	
8	# of Singles w/ THA discontinued	0	0	0	
9	# of Singles to outside dist.	0	0	0	
24 LIVINGSTON 1	Total Families	8	3	3	4
2a	# in hotel/motel	5	1	1	3
2b	# in emergency shelters	1	0	1	0
2c	# in emergency apts.	2	2	1	1
2d	# in room & board	0	0	0	0
2e	# in other accommodations	0	0	0	0
3	# of Families housed > 6 mo.	0	0	0	0
4	# of Families w/ THA discontinued	0	0	0	0
5	# of Families to outside dist.	0	0	0	0
6	Total Single Adults	21	6	<i>17</i>	<i>16</i>
6a	# of homeless males	17	3	15	7
6b	# of homeless females	4	3	2	9
7a	# in hotel/motel	21	5	17	14
7b	# in emergency shelters	0	1	0	2
7c	# in emergency apts.	0	0	0	0
7d	# in room & board	0	0	0	0
7e	# in other accommodations	0	0	0	0
8	# of Singles w/ THA discontinued	0	0	0	0

	9	# of Singles to outside dist.	0	0	1	0
25 MADISON	1	Total Families	0	0	0	
	2a	# in hotel/motel	0	0	0	
	2b	# in emergency shelters	0	0	0	
	2c	# in emergency apts.	0	0	0	
	2d	# in room & board	0	0	0	
	2e	# in other accommodations	0	0	0	
	3	# of Families housed > 6 mo.	0	0	0	
	4	# of Families w/ THA discontinued	0	0	0	
	5	# of Families to outside dist.	0	0	0	
	6	Total Single Adults	0	0	0	
	6a	# of homeless males	0	0	0	
	6b	# of homeless females	0	0	0	
	7a	# in hotel/motel	0	0	0	
	7b	# in emergency shelters	0	0	0	
	7c	# in emergency apts.	0	0	0	
	7d	# in room & board	0	0	0	
	7e	# in other accommodations	0	0	0	
	8	# of Singles w/ THA discontinued	0	0	0	
	9	# of Singles to outside dist.	0	0	0	
26 MONROE	1	Total Families	<i>65</i>	47	61	<i>67</i>
	2a	# in hotel/motel	8	1	5	6
	2b	# in emergency shelters	47	39	50	55
	2c	# in emergency apts.	0	0	0	0
	2d	# in room & board	0	0	0	0
	2e	# in other accommodations	10	7	6	6
	3	# of Families housed > 6 mo.	0	0	0	0
	4	# of Families w/ THA discontinued	14	12	16	17
	5	# of Families to outside dist.	2	0	0	0
	6		133	128	142	119
	6a	# of homeless males	85	78	75	61
	6b	# of homeless females	48	50	67	58
	7a	# in hotel/motel	6	1	4	3
	7a 7b	# in emergency shelters	127	127	138	116
	7c	# in emergency apts.	0	0	0	0
	7d	# in room & board	0	0	0	0
	7e	# in other accommodations	0	0	0	0
	8	# of Singles w/ THA discontinued	49	61	39	59
	9	# of Singles to outside dist.	0	3	2	3
27 MONTGOMERY	1	Total Families	1	2	0	0
	2a	# in hotel/motel	0	2	0	0
	2b	# in emergency shelters	1	0	0	0
	2c	# in emergency apts.	0	0	0	0
	2d	# in room & board	0	0	0	0
	2u 2e	# in other accommodations	0	0	0	0
	3	# of Families housed > 6 mo.	0	0	0	0
	4	# of Families W/ THA discontinued	0	0	0	0
	5	# of Families wy TTA discontinued # of Families to outside dist.	0	0	0	0
	6		4	3	0	2
		# of homeless males			-	2
	6a 6b	# of nomeless males # of homeless females	3	0	0	0
	on	# Of HOHICIESS TEHIDIES	1	U	U	U

	7a	# in hotel/motel	4	3	0	2
	7b	# in emergency shelters	0	0	0	0
	7c	# in emergency apts.	0	0	0	0
	7d	# in room & board	0	0	0	0
	7e	# in other accommodations	0	0	0	0
	8	# of Singles w/ THA discontinued	0	0	0	0
	9	# of Singles to outside dist.	0	0	0	0
28 NASSAU	1	Total Families	186	163	133	
	2a	# in hotel/motel	62	45	34	
	2b	# in emergency shelters	76	79	74	
	2c	# in emergency apts.	2	0	25	
	2d	# in room & board	0	0	0	
	2e	# in other accommodations	46	39	0	
	3	# of Families housed > 6 mo.	186	163	100	
	4	# of Families w/ THA discontinued	0	0	0	
	5	# of Families to outside dist.	0	0	0	
	6	Total Single Adults	215	263	231	
	6a	# of homeless males	119	151	119	
	6b	# of homeless females	96	112	112	
	7a	# in hotel/motel	63	83	56	
	7b	# in emergency shelters	73	131	124	
	7c	# in emergency apts.	17	0	0	
	7d	# in room & board	0	0	51	
	7e	# in other accommodations	62	49	0	
	8	# of Singles w/ THA discontinued	0	0	2	
	9	# of Singles to outside dist.	0	0	0	
29 NIAGARA	1	Total Families	3	0	0	0
	2a	# in hotel/motel	1	0	0	0
	2b	# in emergency shelters	0	0	0	0
	2c	# in emergency apts.	0	0	0	0
	2d	# in room & board	1	0	0	0
	2e	# in other accommodations	1	0	0	0
	3	# of Families housed > 6 mo.	0	0	0	0
	4	# of Families w/ THA discontinued	0	0	0	0
	5	# of Families to outside dist.	0	0	0	0
	6	Total Single Adults	3	9	1	<i>5</i>
	6a	# of homeless males	3	4	1	3
	6b	# of homeless females	0	5	0	2
	7a	# in hotel/motel	0	1	0	0
	7b	# in emergency shelters	1	3	0	1
	7c	# in emergency apts.	2	4	0	1
	7d	# in room & board	0	0	0	0
	7e	# in other accommodations	0	1	1	3
	8	# of Singles w/ THA discontinued	0	0	0	0
	9	# of Singles to outside dist.	0	0	0	0
30 ONEIDA	1	Total Families	6	9	7	9
	2a	# in hotel/motel	3	4	6	6
	2b	# in emergency shelters	3	5	1	3
	2c	# in emergency apts.	0	0	0	0
	2d	# in room & board	0	0	0	0
		# in other accommodations		0		0

	3	# of Families housed > 6 mo.	0	0	0	0
	4	# of Families w/ THA discontinued	0	0	0	0
	5	# of Families to outside dist.	0	0	0	0
	6	Total Single Adults	33	23	17	<i>37</i>
	6a	# of homeless males	20	12	9	29
	6b	# of homeless females	13	11	8	8
	7a	# in hotel/motel	18	12	8	24
	7b	# in emergency shelters	12	10	7	13
	7c	# in emergency apts.	0	0	0	0
	7d	# in room & board	1	0	0	0
	7e	# in other accommodations	2	1	2	0
	8	# of Singles w/ THA discontinued	0	0	0	7
	9	# of Singles to outside dist.	0	0	0	0
31 ONONDAGA	1	Total Families	<i>55</i>	34	<i>55</i>	<i>67</i>
	2a	# in hotel/motel	18	4	17	24
	2b	# in emergency shelters	20	16	38	27
	2c	# in emergency apts.	17	0	0	16
	2d	# in room & board	0	0	0	0
	2e	# in other accommodations	0	14	0	0
	3	# of Families housed > 6 mo.	0	0	6	0
	4	# of Families w/ THA discontinued	3	1	1	0
	5	# of Families to outside dist.	0	0	0	0
	6	Total Single Adults	335	217	316	<i>307</i>
	6a	# of homeless males	265	142	239	239
	6b	# of homeless females	70	<i>75</i>	77	68
	7a	# in hotel/motel	5	6	4	9
	7b	# in emergency shelters	291	193	279	261
	7c	# in emergency apts.	39	12	25	27
	7d	# in room & board	0	0	0	0
	7e	# in other accommodations	0	6	8	10
	8	# of Singles w/ THA discontinued	4	3	4	2
	9	# of Singles to outside dist.	0	0	0	0
32 ONTARIO	1	Total Families	5	2	5	<i>5</i>
	2a	# in hotel/motel	4	2	5	5
	2b	# in emergency shelters	0	0	0	0
	2c	# in emergency apts.	0	0	0	0
	2d	# in room & board	0	0	0	0
	2e	# in other accommodations	1	0	0	0
	3	# of Families housed > 6 mo.	0	0	0	0
	4	# of Families w/ THA discontinued	0	0	2	0
	5	# of Families to outside dist.	0	0	0	0
	6	Total Single Adults	20	12	17	14
	6a	# of homeless males	14	12	13	11
	6b	# of homeless females	6	0	4	3
	7a	# in hotel/motel	20	12	16	14
	7b	# in emergency shelters	0	0	1	0
	7c	# in emergency apts.	0	0	0	0
	7d	# in room & board	0	0	0	0
	7e	# in other accommodations	0	0	0	0
	8	# of Singles w/ THA discontinued	2	1	4	0
		# of Singles to outside dist.				

33 ORANGE	1	Total Families	42	45	<i>55</i>	64
	2a	# in hotel/motel	15	14	7	14
	2b	# in emergency shelters	11	11	15	16
	2c	# in emergency apts.	0	0	0	0
	2d	# in room & board	0	0	0	0
	2e	# in other accommodations	16	20	33	34
	3	# of Families housed > 6 mo.	4	0	1	2
	4	# of Families w/ THA discontinued	0	0	0	0
	5	# of Families to outside dist.	0	0	0	0
	6	Total Single Adults	116	<i>150</i>	99	115
	6a	# of homeless males	95	131	78	95
	6b	# of homeless females	21	19	21	20
	7a	# in hotel/motel	44	65	9	17
	7b	# in emergency shelters	33	43	40	49
	7c	# in emergency apts.	0	0	0	0
	7d	# in room & board	0	0	0	0
	7e	# in other accommodations	39	42	50	49
	8	# of Singles w/ THA discontinued	2	4	0	0
	9	# of Singles to outside dist.	0	0	0	0
34 ORLEANS	1	Total Families	2	2	1	
	2a	# in hotel/motel	2	2	1	
	2b	# in emergency shelters	0	0	0	
	2c	# in emergency apts.	0	0	0	
	2d	# in room & board	0	0	0	
	2e	# in other accommodations	0	0	0	
	3	# of Families housed > 6 mo.	0	0	0	
	4	# of Families w/ THA discontinued	1	0	0	
	5	# of Families to outside dist.	0	0	0	
	6	Total Single Adults	4	1	0	
	6a	# of homeless males	3	1	0	
	6b	# of homeless females	1	0	0	
	7a	# in hotel/motel	3	1	0	
	7b	# in emergency shelters	0	0	0	
	7c	# in emergency apts.	1	0	0	
	7d	# in room & board	0	0	0	
	7e	# in other accommodations	0	0	0	
	8	# of Singles w/ THA discontinued	2	0	0	
	9	# of Singles to outside dist.	0	0	0	
35 OSWEGO	1	Total Families	3	0	2	<i>5</i>
	2a	# in hotel/motel	0	0	0	0
	2b	# in emergency shelters	2	0	1	5
	2c	# in emergency apts.	0	0	0	0
	2d	# in room & board	0	0	0	0
	2e	# in other accommodations	1	0	1	0
	3	# of Families housed > 6 mo.	0	0	0	0
	4	# of Families w/ THA discontinued	0	0	0	0
	5	# of Families to outside dist.	0	0	0	0
	6		19	2	<i>6</i>	2
		# of homeless males				
	6a	# of nomeless males # of homeless females	14	2	1	2
	6b		5	0	5	0
	7a	# in hotel/motel	10	1	0	U

	7b	# in emergency shelters	1	1	5	2
	7c	# in emergency apts.	0	0	0	0
	7d	# in room & board	7	0	0	0
	7e	# in other accommodations	1	0	1	0
	8	# of Singles w/ THA discontinued	0	0	0	0
	9	# of Singles to outside dist.	0	0	0	0
36 OTSEGO	1		9	2	<i>5</i>	8
30 073200		Total Families				
	2a	# in hotel/motel	6	1	4	6
	2b	# in emergency shelters	3	1	1	2
	2c	# in emergency apts.	0	0	0	0
	2d	# in room & board	0	0	0	0
	2e	# in other accommodations	0	0	0	0
	3	# of Families housed > 6 mo.	0	0	0	0
	4	# of Families w/ THA discontinued	0	0	1	0
	5	# of Families to outside dist.	0	0	0	0
	6	Total Single Adults	24	<i>33</i>	<i>27</i>	<i>28</i>
	6a	# of homeless males	19	23	15	<i>15</i>
	6b	# of homeless females	5	10	12	13
	7a	# in hotel/motel	19	26	22	24
	7b	# in emergency shelters	5	7	5	4
	7c	# in emergency apts.	0	0	0	0
	7d	# in room & board	0	0	0	0
	7e	# in other accommodations	0	0	0	0
	8	# of Singles w/ THA discontinued	4	2	3	3
	9	# of Singles to outside dist.	0	0	0	0
37 PUTNAM	1	Total Families	6	<i>5</i>	6	
	2a	# in hotel/motel	6	5	6	
	2b	# in emergency shelters	0	0	0	
	2c	# in emergency apts.	0	0	0	
	2d	# in room & board	0	0	0	
	2e	# in other accommodations	0	0	0	
	3	# of Families housed > 6 mo.	3	3	3	
	4	# of Families w/ THA discontinued	0	0	0	
	5	# of Families to outside dist.	0	0	0	
	6	Total Single Adults	3	1	4	
	6a	# of homeless males	3	1	4	
	6b	# of homeless females	0	0	0	
	7a	# in hotel/motel	2	0	3	
	7b	# in emergency shelters	0	0	0	
	7c	# in emergency apts.	1	0	0	
	7d	# in room & board	0	0	0	
	7e	# in other accommodations	0	1	1	
	8	# of Singles w/ THA discontinued	0	1	0	
	9	# of Singles to outside dist.	0	0	0	
38 RENSSELAER	1		31	20	<i>36</i>	40
JU KLIVJJLLALK		Total Families				
	2a	# in hotel/motel	17	13	27	29
	2b	# in emergency shelters	14	7	9	11
	2c	# in emergency apts.	0	0	0	0
	2d	# in room & board	0	0	0	0
	2e	# in other accommodations	0	0	0	0
	3	# of Families housed > 6 mo.	0	0	0	0

	4	# of Families w/ THA discontinued	0	0	0	0
	5	# of Families to outside dist.	9	7	22	23
	6	Total Single Adults	9	8	7	9
	6a	# of homeless males	6	6	5	6
	6b	# of homeless females	3	2	2	3
	7a	# in hotel/motel	1	0	0	0
	7b	# in emergency shelters	8	8	7	9
	7c	# in emergency apts.	0	0	0	0
	7d	# in room & board	0	0	0	0
	7e	# in other accommodations	0	0	0	0
	8	# of Singles w/ THA discontinued	1	2	4	2
	9	# of Singles to outside dist.	0	0	2	0
39 ROCKLAND	1	Total Families	7	7	7	10
	2a	# in hotel/motel	0	0	0	0
	2b	# in emergency shelters	7	7	7	10
	2c	# in emergency apts.	0	0	0	0
	2d	# in room & board	0	0	0	0
	2e	# in other accommodations	0	0	0	0
	3	# of Families housed > 6 mo.	0	0	1	0
	4	# of Families w/ THA discontinued	0	0	1	0
	5	# of Families to outside dist.	0	0	0	0
	6	Total Single Adults	9	<i>15</i>	11	<i>13</i>
	6a	# of homeless males	8	11	9	12
	6b	# of homeless females	1	4	2	1
	7a	# in hotel/motel	0	0	0	0
	7b	# in emergency shelters	0	0	0	0
	7c	# in emergency apts.	0	0	0	0
	7d	# in room & board	8	12	7	8
	7e	# in other accommodations	1	3	4	5
	8	# of Singles w/ THA discontinued	0	0	0	0
	9	# of Singles to outside dist.	0	0	0	0
40 ST. LAWRENCE	1	Total Families	0	1	2	0
	2a	# in hotel/motel	0	1	2	0
	2b	# in emergency shelters	0	0	0	0
	2c	# in emergency apts.	0	0	0	0
	2d	# in room & board	0	0	0	0
	2e	# in other accommodations	0	0	0	0
	3	# of Families housed > 6 mo.	0	0	0	0
	4	# of Families w/ THA discontinued	0	0	0	0
	5	# of Families to outside dist.	0	0	0	0
	6	Total Single Adults	4	<i>5</i>	11	<i>5</i>
	6a	# of homeless males	3	5	9	4
	6b	# of homeless females	1	0	2	1
	7a	# in hotel/motel	1	2	6	5
	7b	# in emergency shelters	0	0	0	0
	7c	# in emergency apts.	0	0	0	0
	7d	# in room & board	0	0	3	0
	7e	# in other accommodations	3	3	2	0
	8	# of Singles w/ THA discontinued	1	1	2	2
	9	# of Singles to outside dist.	0	0	0	0
41 SARATOGA	1	Total Families	13	<i>15</i>	15	<i>17</i>

	2a	# in hotel/motel	12	15	14	16
	2b	# in emergency shelters	1	0	1	1
	2c	# in emergency apts.	0	0	0	0
	2d	# in room & board	0	0	0	0
	2e	# in other accommodations	0	0	0	0
	3	# of Families housed > 6 mo.	0	1	1	0
	4	# of Families w/ THA discontinued	0	0	1	1
	5	# of Families to outside dist.	0	0	0	0
	6	Total Single Adults	<i>51</i>	71	<i>53</i>	47
	6a	# of homeless males	41	51	34	29
	6b	# of homeless females	10	20	19	18
	7a	# in hotel/motel	43	60	44	30
	7b	# in emergency shelters	8	11	9	17
	7c	# in emergency apts.	0	0	0	0
	7d	# in room & board	0	0	0	0
	7e	# in other accommodations	0	0	0	0
	8	# of Singles w/ THA discontinued	8	6	7	14
	9	# of Singles to outside dist.	0	2	0	0
42 SCHENECTADY	1		29		22	U
12 SCHENCETADT		Total Families				
	2a	# in hotel/motel	12		7	
	2b	# in emergency shelters	17		15	
	2c	# in emergency apts.	0		0	
	2d	# in room & board	0		0	
	2e	# in other accommodations	0		0	
	3	# of Families housed > 6 mo.	0		0	
	4	# of Families w/ THA discontinued	0		0	
	5	# of Families to outside dist.	0		0	
	6	Total Single Adults	68		68	
	6a	# of homeless males	41		43	
	6b	# of homeless females	27		25	
	7a	# in hotel/motel	39		41	
	7b	# in emergency shelters	29		21	
	7c	# in emergency apts.	0		0	
	7d	# in room & board	0		0	
	7e	# in other accommodations	0		6	
	8	# of Singles w/ THA discontinued	0		3	
	9	# of Singles to outside dist.	6		5	
43 SCHOHARIE	1	Total Families	4	8	6	
	2a	# in hotel/motel	4	8	6	
	2b	# in emergency shelters	0	0	0	
	2c	# in emergency apts.	0	0	0	
	2d	# in room & board	0	0	0	
	2e	# in other accommodations	0	0	0	
	3	# of Families housed > 6 mo.	0	0	0	
	4	# of Families w/ THA discontinued	0	1	1	
	5	# of Families to outside dist.	0	1	0	
	6	Total Single Adults	7	8	5	
	6a	# of homeless males	5	6	4	
	6b	# of homeless females	2	2	1	
			1	-	- 1	
	7a	# in hotel/motel	7	8	5	

	7c	# in emergency apts.	0	0	0	
	7d	# in room & board	0	0	0	
	7e	# in other accommodations	0	0	0	
	8	# of Singles w/ THA discontinued	1	1	2	
	9	# of Singles to outside dist.	1	0	0	
44 SCHUYLER	1	Total Families	1	3	<i>5</i>	
,,,,,,,,,,,,,,,,,,,,,,,,,,,,,,,,,,,,,,,	2a	# in hotel/motel	1	3	3	
	2b	# in emergency shelters	0	0	0	
	2c	# in emergency apts.	0	0	0	
	2d	# in room & board	0	0	0	
	2e	# in other accommodations	0	0	2	
	3	# of Families housed > 6 mo.	0	0	0	
	4	# of Families w/ THA discontinued	0	0	0	
	5	# of Families to outside dist.	0	0	0	
	6		<i>5</i>	4	<i>6</i>	
		Total Single Adults		-		
	6a	# of homeless males	4	3	3	
	6b	# of homeless females	1	1	3	
	7a	# in hotel/motel	5	4	6	
	7b	# in emergency shelters	0	0	0	
	7c	# in emergency apts.	0	0	0	
	7d	# in room & board	0	0	0	
	7e	# in other accommodations	0	0	0	
	8	# of Singles w/ THA discontinued	1	0	0	
	9	# of Singles to outside dist.	0	0	0	
45 SENECA	1	Total Families	2	0	1	
	2a	# in hotel/motel	1	0	1	
	2b	# in emergency shelters	0	0	0	
	2c	# in emergency apts.	0	0	0	
	2d	# in room & board	1	0	0	
	2e	# in other accommodations	0	0	0	
	3	# of Families housed > 6 mo.	0	0	0	
	4	# of Families w/ THA discontinued	0	0	0	
	5	# of Families to outside dist.	0	0	0	
	6	Total Single Adults	2	4	<i>3</i>	
	6a	# of homeless males	2	4	3	
	6b	# of homeless females	0	0	0	
	7a	# in hotel/motel	0	0	0	
	7b	# in emergency shelters	1	0	1	
	7c	# in emergency apts.	0	2	0	
	7d	# in room & board	1	0	0	
	7e	# in other accommodations	0	2	2	
	8	# of Singles w/ THA discontinued	0	0	0	
	9	# of Singles to outside dist.	0	0	1	
46 STEUBEN	1	Total Families	<i>5</i>	2	8	1
	2a	# in hotel/motel	3	1	5	0
	2b	# in emergency shelters	2	1	2	1
	2c	# in emergency apts.	0	0	1	0
	2d	# in room & board	0	0	0	0
	2e	# in other accommodations	0	0	0	0
	3	# of Families housed > 6 mo.	0	0	0	0
	4	# of Families w/ THA discontinued	0	0	0	0
	7	# Of Families W/ THA discontinued	U	U	υ	U

	5	# of Families to outside dist.	0	0	0	0
	6	Total Single Adults	4	<i>13</i>	4	4
	6a	# of homeless males	2	7	2	0
	6b	# of homeless females	2	6	2	4
	7a	# in hotel/motel	2	10	2	1
	7b	# in emergency shelters	2	2	1	2
	7c	# in emergency apts.	0	1	1	0
	7d	# in room & board	0	0	0	1
	7e	# in other accommodations	0	0	0	0
	8	# of Singles w/ THA discontinued	0	2	0	0
	9	# of Singles to outside dist.	0	0	0	0
47 SUFFOLK	1	Total Families	375	<i>370</i>	365	483
	2a	# in hotel/motel	85	67	60	163
	2b	# in emergency shelters	268	283	284	297
	2c	# in emergency apts.	22	20	21	23
	2d	# in room & board	0	0	0	0
	2e	# in other accommodations	0	0	0	0
	3	# of Families housed > 6 mo.	111	154	116	105
	4	# of Families w/ THA discontinued	0	131	0	0
	5	# of Families to outside dist.	0	0	0	0
	6		236	288	240	230
	6a	# of homeless males	118	202	178	170
	6b	# of homeless females	118	86	62	60
	7a		7	21	23	8
	7a 7b	# in hotel/motel	115	109	129	-
	7b 7c	# in emergency shelters	0			110
	7d	# in emergency apts. # in room & board	0	0	0	0
	7u 7e	# in room & board # in other accommodations	114	158	88	112
	8		0	2	00	
	9	# of Singles w/ THA discontinued	-		-	0
48 SULLIVAN		# of Singles to outside dist.	<i>58</i>	0	0	0
48 SULLIVAN	1	Total Families		58	<i>53</i>	
	2a	# in hotel/motel	58	58	53	
	2b	# in emergency shelters	0	0	0	
	2c	# in emergency apts.	0	0	0	
	2d	# in room & board	0	0	0	
	2e	# in other accommodations	0	0	0	
	3	# of Families housed > 6 mo.	18	26	16	
	4	# of Families w/ THA discontinued	0	2	1	
	5	# of Families to outside dist.	0	0	1	
	6	Total Single Adults	104	132	93	
	6a	# of homeless males	83	102	66	
	6b	# of homeless females	21	30	27	
	7a	# in hotel/motel	104	132	93	
	7b	# in emergency shelters	0	0	0	
	7c	# in emergency apts.	0	0	0	
	7d	# in room & board	0	0	0	
	7e	# in other accommodations	0	0	0	
	8	# of Singles w/ THA discontinued	4	2	4	
	9	# of Singles to outside dist.	0	0	0	
			1	2	2	
49 TIOGA	1	Total Families		-	2	1

	2b	# in emergency shelters	0	0	0	
	2c	# in emergency apts.	1	1	2	
	2d	# in room & board	0	0	0	
	2e	# in other accommodations	0	0	0	
	3	# of Families housed > 6 mo.	0	0	0	
	4	# of Families w/ THA discontinued	0	0	0	
	5	# of Families to outside dist.	0	0	0	
	6		3	7	4	
		Total Single Adults # of homeless males				
	6a		3	7	3	
	6b	# of homeless females	0	0	1	
	7a	# in hotel/motel	3	6	4	
	7b	# in emergency shelters	0	1	0	
	7c	# in emergency apts.	0	0	0	
	7d	# in room & board	0	0	0	
	7e	# in other accommodations	0	0	0	
	8	# of Singles w/ THA discontinued	0	1	0	
	9	# of Singles to outside dist.	0	1	0	
50 TOMPKINS	1	Total Families	2	3	<i>3</i>	
	2a	# in hotel/motel	1	0	1	
	2b	# in emergency shelters	0	0	0	
	2c	# in emergency apts.	0	0	0	
	2d	# in room & board	0	0	0	
	2e	# in other accommodations	1	3	2	
	3	# of Families housed > 6 mo.	0	0	0	
	4	# of Families w/ THA discontinued	0	0	0	
	5	# of Families to outside dist.	0	0	1	
	6	Total Single Adults	10	6	12	
	6a	# of homeless males	7	4	7	
	6b	# of homeless females	3	2	5	
	7a	# in hotel/motel	1	0	0	
	7b	# in emergency shelters	8	6	8	
	7c	# in emergency apts.	0	0	0	
	7d	# in room & board	0	0	0	
	7e	# in other accommodations	1	0	4	
	8	# of Singles w/ THA discontinued	0	0	0	
	9	# of Singles to outside dist.	0	0	0	
51 ULSTER	1	Total Families	38	23	40	
	2a	# in hotel/motel	29	17	33	
	2b	# in emergency shelters	9	6	7	
	2c	# in emergency apts.	0	0	0	
	2d	# in room & board	0	0	0	
	2e	# in other accommodations	0	0	0	
	3	# of Families housed > 6 mo.	0	0	2	
	4	# of Families w/ THA discontinued	0	0	0	
	5	# of Families to outside dist.	0	0	0	
	6		91	34	54	
		Total Single Adults				
	6a	# of homeless males	67	28	40	
	6b	# of homeless females	24	6	14	
	7a	# in hotel/motel	42	16	17	
	7b	# in emergency shelters	17	5	16	
	7c	# in emergency apts.	0	0	0	

	7d	# in room & board	32	11	21	
	7e	# in other accommodations	0	2	0	
	8	# of Singles w/ THA discontinued	0	0	0	
	9	# of Singles to outside dist.	0	0	0	
52 WARREN	1	Total Families	3	3		
	2a	# in hotel/motel	3	3		
	2b	# in emergency shelters	0	0		
	2c	# in emergency apts.	0	0		
	2d	# in room & board	0	0		
	2e	# in other accommodations	0	0		
	3	# of Families housed > 6 mo.	0	0		
	4	# of Families w/ THA discontinued	1	3		
	5	# of Families to outside dist.	0	0		
	6	Total Single Adults	12	20		
	6a	# of homeless males	10	17		
	6b	# of homeless females	2	3		
	7a	# in hotel/motel	12	19		
	7b	# in emergency shelters	0	0		
	7c	# in emergency apts.	0	1		
	7d	# in room & board	0	0		
	7e	# in other accommodations	0	0		
	8	# of Singles w/ THA discontinued	7	9		
	9	# of Singles to outside dist.	1	2		
53 WASHINGTON	1	Total Families	2	3	3	2
	2a	# in hotel/motel	2	3	3	2
	2b	# in emergency shelters	0	0	0	0
	2c	# in emergency apts.	0	0	0	0
	2d	# in room & board	0	0	0	0
	2e	# in other accommodations	0	0	0	0
	3	# of Families housed > 6 mo.	0	0	0	0
	4	# of Families w/ THA discontinued	2	0	0	1
	5	# of Families to outside dist.	6	7	7	5
	6	Total Single Adults	22	12	16	6
	6a	# of homeless males	18	11	13	3
	6b	# of homeless females	4	1	3	3
	7a	# in hotel/motel	22	12	16	5
	7b	# in emergency shelters	0	0	0	1
	7c	# in emergency apts.	0	0	0	0
	7d	# in room & board	0	0	0	0
	7e	# in other accommodations	0	0	0	0
	8	# of Singles w/ THA discontinued	6	7	8	8
	9	# of Singles to outside dist.	19	20	23	10
54 WAYNE	1	Total Families	0	0	0	
	2a	# in hotel/motel	0	0	0	
	2b	# in emergency shelters	0	0	0	
	2c	# in emergency apts.	0	0	0	
	2d	# in room & board	0	0	0	
	2e	# in other accommodations	0	0	0	
	3	# of Families housed > 6 mo.	0	0	0	
	4	# of Families w/ THA discontinued	0	0	0	
	5	# of Families to outside dist.	0	0	0	

	6	Total Single Adults	0	0	0	
	6a	# of homeless males	0	0	0	
	6b	# of homeless females	0	0	0	
	7a	# in hotel/motel	0	0	0	
	7b	# in emergency shelters	0	0	0	
	7c	# in emergency apts.	0	0	0	
	7d	# in room & board	0	0	0	
	7e	# in other accommodations	0	0	0	
	8	# of Singles w/ THA discontinued	0	0	0	
	9	# of Singles to outside dist.	0	0	0	
55 WESTCHESTER	1	Total Families	260	266	284	
	2a	# in hotel/motel	0	0	0	
	2b	# in emergency shelters	168	176	190	
	2c	# in emergency apts.	92	90	94	
	2d	# in room & board	0	0	0	
	2e	# in other accommodations	0	0	0	
	3	# of Families housed > 6 mo.	63	71	79	
	4	# of Families w/ THA discontinued	0	71	11	
	5	# of Families to outside dist.	0	0	0	
	6		<i>278</i>	<i>303</i>	285	
	6a	Total Single Adults # of homeless males	206	255	214	
	6b	# of homeless females	72	48	71	
	7a	# in hotel/motel	0	0	0	
	7b	# in emergency shelters	211	236	222	
	7c	# in emergency apts.	67	67	63	
	7d	# in room & board	0	0	0	
	7u 7e	# in other accommodations	0	0	0	
	8	# of Singles w/ THA discontinued	4	4	4	
	9	# of Singles to outside dist.	0	0	0	
56 WYOMING	1	Total Families	0	0	0	
	2a	# in hotel/motel	0	0	0	
	2b	# in emergency shelters	0	0	0	
	2c	# in emergency apts.	0	0	0	
	2d	# in room & board	0	0	0	
	2e	# in other accommodations	0	0	0	
	3	# of Families housed > 6 mo.	0	0	0	
	4	# of Families w/ THA discontinued	0	0	0	
	5	# of Families to outside dist.	0	0	0	
	6	Total Single Adults	0	0	0	
	6a	# of homeless males	0	0	0	
	6b	# of homeless females	0	0	0	
	7a	# in hotel/motel	0	0	0	
	7b	# in emergency shelters	0	0	0	
	7c	# in emergency apts.	0	0	0	
	7d	# in room & board	0	0	0	
	7e	# in other accommodations	0	0	0	
	8	# of Singles w/ THA discontinued	0	0	0	
	9	# of Singles to outside dist.	0	0	0	
57 YATES	1	Total Families	0	3		
	2a	# in hotel/motel	0	3		
	2b	# in emergency shelters	0	0		
			3	3		

2c	# in emergency apts.	0	0	
2d	# in room & board	0	0	
2e	# in other accommodations	0	0	
3	# of Families housed > 6 mo.	0	1	
4	# of Families w/ THA discontinued	0	1	
5	# of Families to outside dist.	0	4	
6	Total Single Adults	2	3	
6a	# of homeless males	2	3	
6b	# of homeless females	0	0	
7a	# in hotel/motel	2	2	
7b	# in emergency shelters	0	0	
7c	# in emergency apts.	0	0	
7d	# in room & board	0	0	
7e	# in other accommodations	0	1	
8	# of Singles w/ THA discontinued	1	2	
9	# of Singles to outside dist.	2	5	
	·			

Dec 6, 2011 - 1 - 9:58:50 AM



NEW YORK CITY HOMELESSNESS The Basic Facts

- In recent years, homelessness in New York City has reached the highest levels since the Great Depression of the 1930s.
- In October 2011, there were an all-time record **41,200 homeless people**, including **10,000 homeless families with 17,000 homeless children**, sleeping each night in the New York City municipal shelter system. Families comprise three-quarters of the homeless shelter population.
- During the past City fiscal year (FY 2010), an all-time record 113,553 different homeless men, women, and children slept in the New York City municipal shelter system. This includes an all-time record 42,888 different homeless New York City children.
- The number of homeless New Yorkers who slept in the municipal shelter system during FY 2010 was **37 percent higher** than in FY 2002.
- Research shows that the primary cause of homelessness, particularly among families, is lack
 of affordable housing. Surveys of homeless families have identified the following major
 immediate, triggering causes of homelessness: eviction; doubled-up or severely overcrowded
 housing; domestic violence; and hazardous housing conditions.
- Research shows that, compared to homeless families, homeless single adults have much higher rates of serious mental illness, addiction disorders, and other severe health problems.
- Each night thousands of unsheltered homeless people sleep on New York City streets, in the subway system, and in other public spaces. There is no accurate measurement of New York City's unsheltered homeless population, and recent City surveys significantly underestimate the number of unsheltered homeless New Yorkers.
- Studies show that the large majority of street homeless New Yorkers are people living with mental illness or other severe health problems. Four out of five street homeless New Yorkers are men.
- As in other American cities, New York City's unsheltered homeless population is concentrated in the central business district – that is, midtown Manhattan. Surveys show that nearly 60 percent of New York City's unsheltered homeless population is in Manhattan.
- African-American and Latino New Yorkers are disproportionately affected by homelessness.
 Approximately 53 percent of New York City homeless shelter residents are African-American, 32 percent are Latino, 7 percent are white, 1 percent are Asian-American, 1 percent are Native American or other race/ethnicity, and 6 percent are of unknown race/ethnicity.

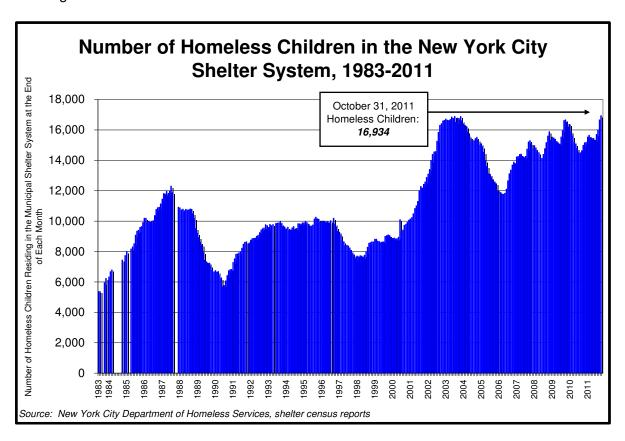
Updated November 2011.
For more information, please visit www.coalitionforthehomeless.org..

129 Fulton Street New York NY 10038 www.coalitionforthehomeless.org 212.964.5900 fax 212.964.1303

Briefing Paper Record Homelessness: Impact on Children

November 21, 2011 By Giselle Routhier, Policy Analyst, Coalition for the Homeless

Amidst high unemployment, increasing poverty and an acute shortage of affordable housing, the number of people experiencing homelessness in New York City has reached an all-time high. As of the end of October 2011, nearly 17,000 homeless children bedded down in New York City shelters – the highest number ever recorded. As a result, an ever-increasing number of homeless students are struggling to get a decent education, and facing even greater challenges.



While poverty alone places great stress on students, of the instability of homelessness adds more obstacles to a successful education than just poverty alone. A wealth of research has documented the difficulties homeless children face, from school disruption to emotional trauma and health problems.

The Earliest Studies

Scholarly research over the last three decades has shown the deleterious effects of homelessness on children, particularly children's educational outcomes.

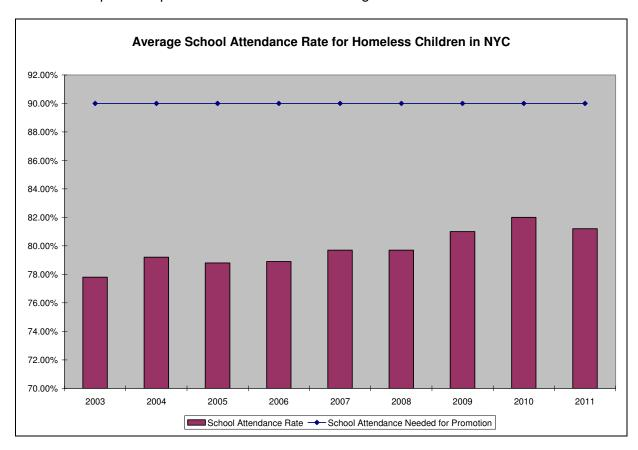
One of the earliest literature reviews conducted in 1991, detailed research findings showing that homeless children experience an array of problems in their health, development, behavior, and

schooling.¹ Authors Yvonne Rafferty and Marybeth Shinn reported that homeless children were more likely to experience acute and chronic health problems, including respiratory infections, ear disorders, and gastrointestinal disorders. Additional health problems were attributed to hunger and poor nutrition among homeless children.

Homeless children were also found to have greater instances of developmental delays, likely due to disruptions in child care and instability in shelter placements. Levels of clinical depression, anxiety, and behavior problems were also found to be higher among homeless children than their poor housed peers.

Not surprisingly, many of these negative factors also contribute to underachievement in school for many homeless children, who have been found to miss more school days, perform lower on tests, and be more likely to repeat grades.

Current City data echo these earlier findings and illustrate the challenges homeless students continue to face just getting to school. In 2011, homeless students have missed an average of 34 days of school each year, putting their average school attendance rate at 81.2 percent – well below the required 90 percent to advance to the next grade.



Recent Studies Confirm Earlier Findings

In 2004, Rafferty and Shinn did a follow-up study focusing solely on academic achievement among homeless adolescents. The study found that homeless students changed schools more frequently, repeated grades more often, and reported worse school experiences than their housed peers. Additionally, homeless children "scored approximately six percentile points worse

than housed children on both reading and mathematics achievement, controlling for earlier achievement" prior to their shelter stay.² Overall,

Findings are consistent with other recent studies of homeless school-age children, which suggest an underlying continuum of risk, with homeless children experiencing greater risk than their never homeless peers.

A 2008 literature review examined updated research on the effects of homelessness on children and the results were nearly identical to what had been published before.³ In almost all studies, homeless children performed worse on measures of academic achievement than their poor, but housed peers. And again, health and developmental problems showed up more frequently among homeless children.

The overall pattern of findings across these studies suggests that more often than not, children's exposure to homelessness increases their risk of adverse outcomes.

Overlooked Consequences of Child Homelessness

Both the 2004 and 2008 studies also addressed an additional concern for homeless children: separation from their mothers and/or caregivers. In 2004, Rafferty et al. found that 44 percent of the homeless mother participants had become separated from one or more of their children during their time of homelessness. Five years later, 79 percent of the children were still separated from their mothers at the follow-up interview.

A 2002 study looked at the issue of mother-child separation more closely. It was found that homeless mothers experienced separation from their children at a vastly higher rate than housed mothers – 44 percent versus eight percent. Other factors such as domestic violence, maternal drug dependence and institutionalization predicted mother-child separations, but no predictor was as strong as homelessness, which was equivalent in size to 1.9 other risk factors.

The most important takeaway from this study was its implication for past and future research – highlighting the fact that studies on homeless children may grossly underestimate negative consequences if they exclude separated children.

Conclusion and Recommendations

Overall, the impact of homelessness on children has become clear through decades of study. While poverty alone creates health, developmental, behavioral, and educational problems for children, homelessness compounds these problems by adding additional stress and instability to children's lives.

The good news is that children who experience homelessness can rebound fully from these challenges with a return to stable and permanent housing. Rafferty's 2008 study showed that declines in educational achievement among homeless children did not continue upon their return to permanent housing. At the follow up interview, these formerly-homeless families were just as stable as families that had been consistently housed. It is important to note, however, that most homeless families in the study received permanently-affordable housing. They did not leave shelter on their own or receive a time-limited subsidy like the City of New York's flawed Advantage program.

Following this wealth of research and particularly in response to the record numbers of homeless children currently in shelter, the Coalition for the Homeless calls on Mayor Bloomberg to change course from his current homeless policy. In 2005, his administration cut off homeless families from receiving priority for federal housing assistance, including public housing and Section 8 vouchers. As a result, homeless families' access to these resources has been severely limited. In fiscal year 2010, homeless families received only 2 percent of 5,500 available public housing apartments and only 3 percent of 7,500 Section 8 vouchers.

Since 2005, the City has experimented with time-limited rental subsidies that do not provide permanent housing critical to stabilizing homeless girls and boys. Instead, they have created a revolving door back to shelter for thousands of formerly-homeless families. And it remains unknown what effects multiple episodes of homelessness have on children's educational and health outcomes.

Coalition for the Homeless calls on Mayor Bloomberg and other City officials to reverse course from current disastrous policies and enact the following:

- 1. Immediately begin to use "one in three" available public housing apartments and Federal housing vouchers to help homeless families and individuals move from shelters to permanent housing.
 - This can be swiftly accomplished by using the existing priority system for both the New York City Housing Authority (NYCHA) public housing and voucher waiting lists, which makes households referred by the NYC Department of Homeless Services the highest priority applicants.
 - In addition, NYCHA should act to restore the separate "emergency priority" for all homeless households that was reduced in 2005.
- 2. In coming years, the City should set aside a significant percentage of City-assisted apartments - apartments created or preserved by the NYC Department of Housing Preservation and Development (HPD) - for homeless families and individuals.
 - This policy would build on the success of Mayor Koch's ten-year "Housing New York" program which allocated 15,000 affordable apartments – 10 percent of all housing units created or preserved under the program – for homeless New Yorkers.
 - Currently Mayor Bloomberg's "New Housing Marketplace" plan allocates only around 4 percent of all City-assisted apartments to homeless people, even at a time of much worse homelessness.
 - The City should also allocate a significant share of HPD-administered Federal housing vouchers to help homeless New Yorkers.

¹ Rafferty, Y. Shinn, M. The Impact of Homelessness on Children. (1991). *American Psychologist*, Vol.

² Rafferty, Y. Shinn, M. Weitzman, B. Academic achievement among formerly homeless adolescents and their continuously housed peers. (2004). Journal of School Psychology 42.

³ Buckner, J. Understanding the impact of homelessness on children. (2008). *American Behavioral*

Scientist, Vol. 51, No. 6 ⁴ Cowal, K. Shinn, M. Weitzman, B. et al. (2002). Mother-child separations among homeless and housed families receiving public assistance in New York City. American Journal of Community Psychology, Vol. 30. No. 5.



BRIEFING PAPER

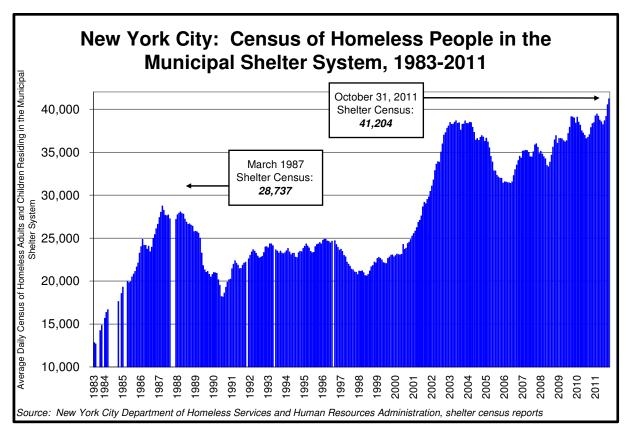
Forty-one Thousand:

As Mayor Bloomberg's Failed Policies Exacerbate Crisis, NYC Homeless Shelter Population Tops 41,000 People Per Night for First Time Ever

November 9, 2011 By Patrick Markee, Senior Policy Analyst, Coalition for the Homeless

New City data shows that the New York City municipal shelter population now exceeds 41,000 homeless people per night for the first time since modern homelessness began three decades ago. Following are the highlights of the alarming new homelessness data:

- There are now more than 41,000 homeless adults and children sleeping in the New York City shelter system each night – the first time ever that the shelter population has exceeded 40,000 people.
- The number of homeless children in New York City has reached an all-time record high, with nearly 17,000 children sleeping in municipal shelters each night. Since May alone the number of homeless children in shelters has increased by 10 percent.
- The number of homeless children and families in New York City has continued to rise dramatically since the spring, when the Bloomberg administration eliminated all housing assistance programs designed to help homeless families move from shelters to permanent housing. Since May the total number of homeless families in shelters has increased by more than 5 percent.



- Homeless families are also forced to stay in shelter for longer periods. Average shelter stays have risen from eight to eleven months over the past year, and have risen 8 percent since May alone.
- During the last fiscal year, the City spent more than \$1 billion on homeless services for the first time
 ever nearly twice what the City spent on homeless services when Mayor Bloomberg took office.
- The *total homeless shelter population is 33 percent higher* than when Mayor Bloomberg took office, and the *number of homeless families is 45 percent higher* than when the Mayor took office.

Back in May, shortly after City officials ended the troubled Advantage program and refused to replace it with proven Federal housing programs, *Mayor Bloomberg and administration officials defended their latest controversial policy shift*. They said that the shelter population would not increase significantly, and predicted that fewer homeless families would seek shelter. In fact, the Mayor proposed a homeless services budget more than one fifth lower than the last fiscal year's actual expenditures.

But only a few short months later, the verdict on Mayor Bloomberg's latest disastrous homeless policy shift is in. And the result is a new all-time record homeless population in New York City – more than 41,000 people for the first time ever – with even further increases expected in the coming months. The number of homeless families entering municipal shelters is back to historically high levels, and homeless children and families are staying longer and longer in the expensive shelter system.

Mayor Bloomberg's radical departure from the proven policy of giving the homeless access to permanent, affordable housing has failed. As we did in our *State of the Homeless 2011* report, Coalition for the Homeless calls on the City to:

- Return to the successful policies of previous New York City mayors of targeting "one in three"
 Federal housing resources to homeless New Yorkers; and
- Return to the successful policy of targeting a significant share of City-assisted housing units to homeless families and individuals.

Forty-one Thousand: New Data Shows Historic All-Time Record NYC Homeless Shelter Population

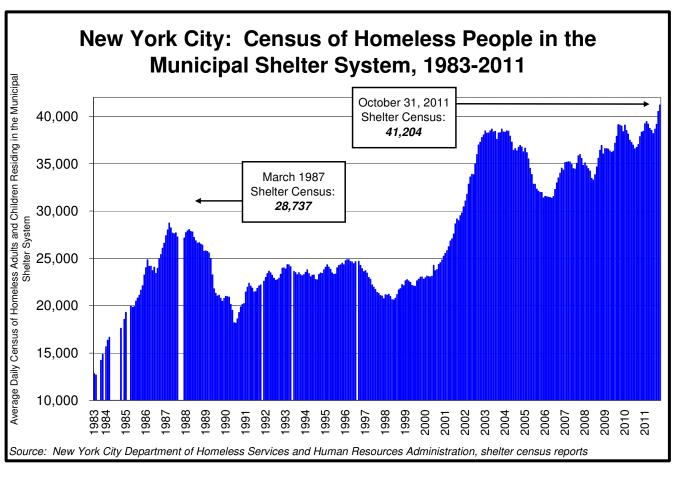
In the wake of Mayor Bloomberg's decision to eliminate all housing assistance for homeless families, the number of homeless people sleeping each night in New York City municipal shelters has reached more than 41,000 people for the first time ever.

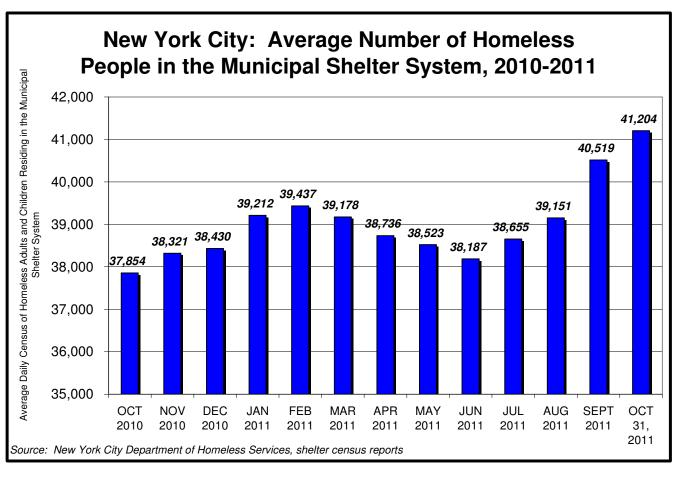
Still struggling with high unemployment and the widening gap between incomes and apartment rents, more and more New Yorkers have been driven into homelessness. However, now – for the first time since modern homelessness began three decades ago – New York City's mayor has no housing assistance program in place to help homeless children and families escape the shelter system and secure permanent housing.

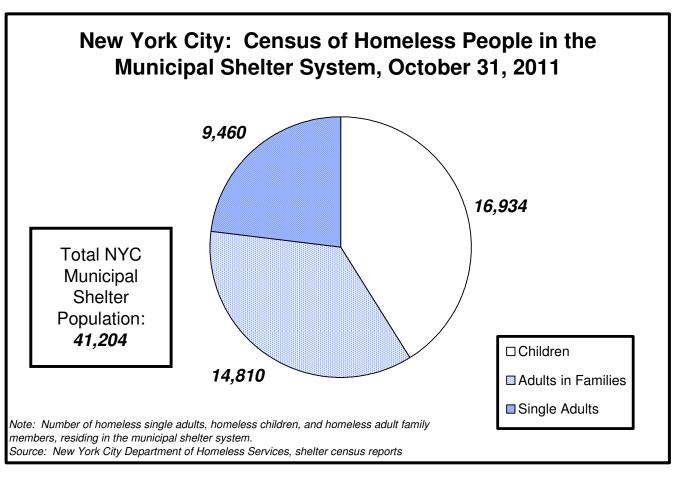
Following are highlights of recently released City data:1

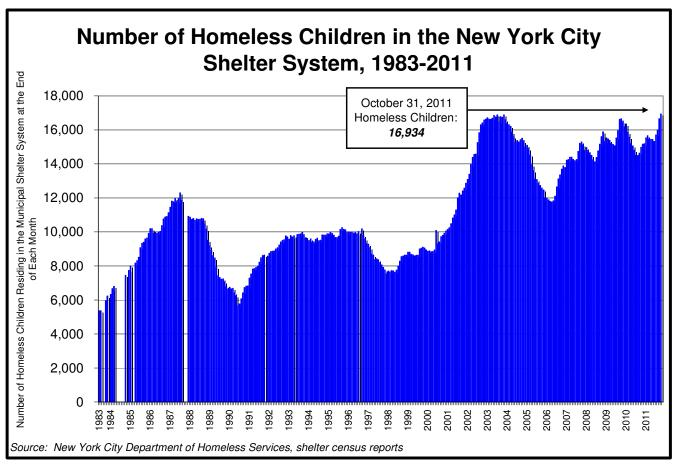
- At the end of October there were 41,204 homeless adults and children sleeping in New York City
 municipal shelters, an all-time record. This is the first time ever that the number of homeless people
 sleeping each night in the New York City shelter system has exceeded 40,000 people.
- Since last year (October 2010 to October 2011), the total number of homeless people in the New York City municipal shelter system each night has increased by 9 percent.
- Since May of this year after the City eliminated all housing assistance for homeless families the total number of homeless people in the New York City municipal shelter system each night has increased by 7 percent.

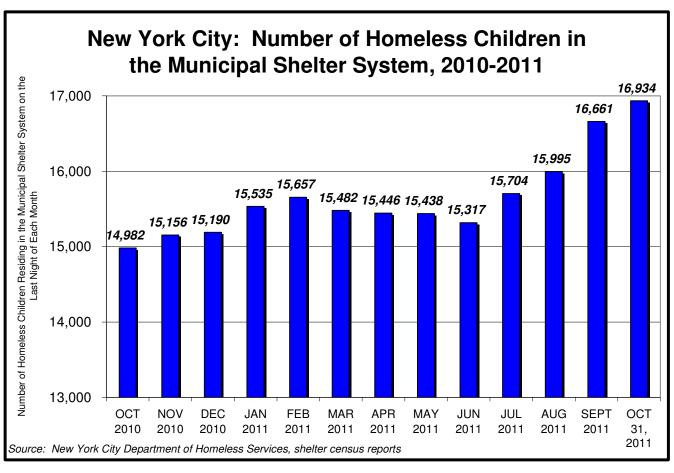
- The number of homeless children in New York City shelters 16,934 children at the end of October has reached an all-time record high. Since May the number of homeless children in shelters has increased by 10 percent.
- Since last year (October 2010 to October 2011), the *number of homeless children in New York City* shelters each night has increased by 13 percent.
- Since May of this year after the City eliminated all housing assistance for homeless families the number of homeless children in New York City shelters each night has increased by 5 percent.
- Homeless families are staying in the municipal shelter system for longer periods. Average shelter stays
 have risen from eight to eleven months a remarkable 28 percent over the past year, and have
 risen 8 percent between May and September alone.
- The number of homeless single adults has also increased significantly during the past year 4
 percent from October 2010 to October 2011. There are now more homeless single adults bedding
 down each night in municipal shelters than at any time since 1989.²
- Although Bloomberg administration officials claimed in May that fewer families would enter the shelter system in the absence of housing subsidies, the number of homeless families entering shelters is at historically high levels. Through September of this year, an average of 1,252 families entered the municipal shelter system each month, making 2011 the third worst year since the City began keeping records three decades ago.
- As detailed in our State of the Homeless 2011 report, Mayor Bloomberg's experiments with flawed timelimited subsidy programs like the Advantage program have forced thousands of formerly-homeless children and families back into the shelter system and homelessness.
- In the seven years (FY 1999-FY 2005) before the Bloomberg administration's time-limited subsidies were implemented that is, during the period when the City used Federal housing programs to help families move from shelters to permanent housing an average of 25 percent of all families entering the municipal shelter system had been homeless in the past.
- In contrast, in the recently-ended FY 2011, an average of 49 percent of all families entering the shelter system nearly half of all families entering shelter had been homeless in the past.
- During the last fiscal year, the City spent more than \$1 billion on homeless services for the first time ever – nearly twice what the City spent on homeless services when Mayor Bloomberg took office.

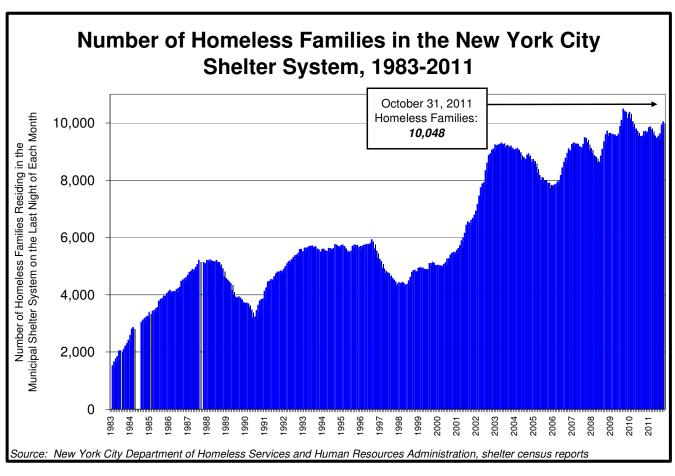


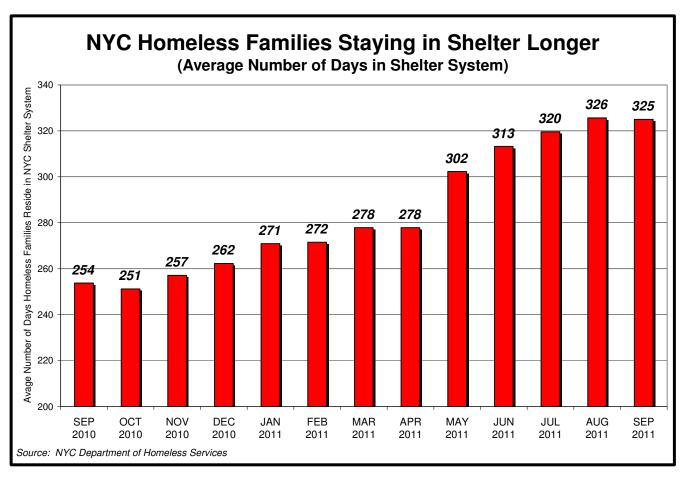


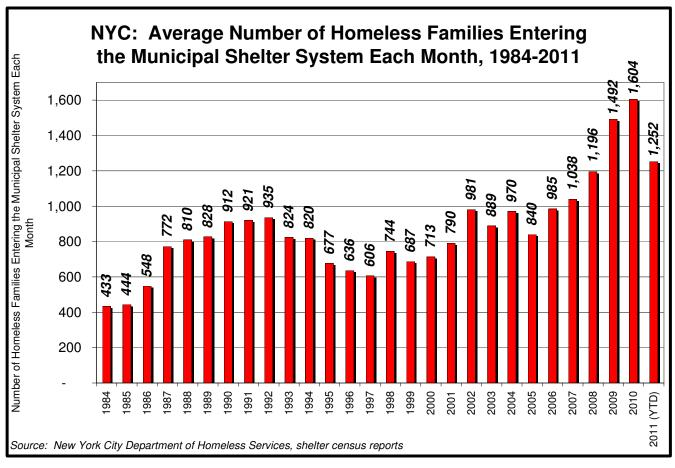


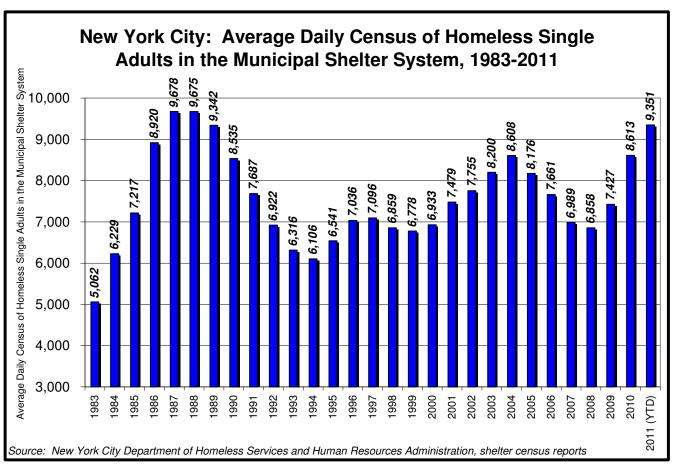


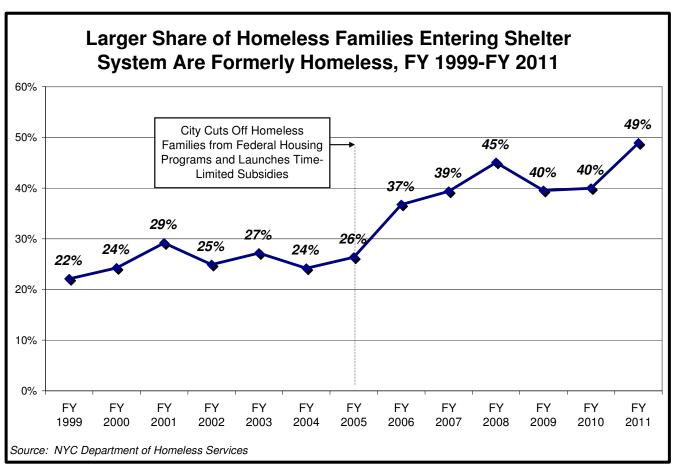


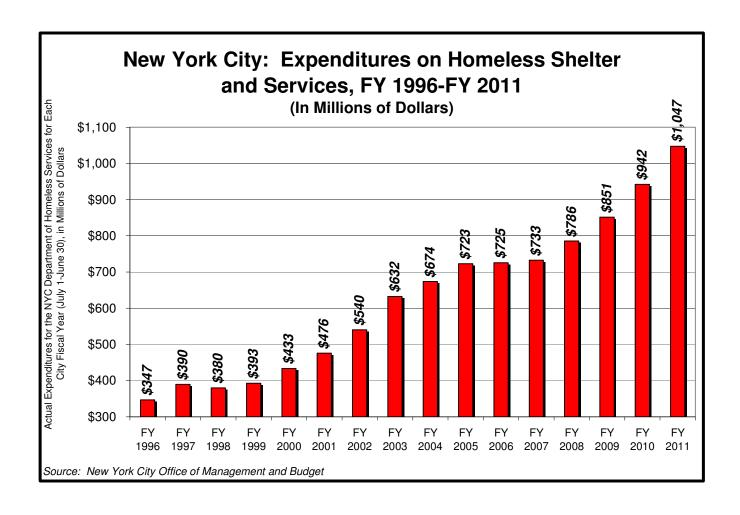












Time for Change: The Latest Bloomberg Homeless Policy Shift Has Already Failed

With the elimination of the controversial Advantage program and his refusal to use more effective Federal and City housing resources to address the problem of homelessness, Mayor Bloomberg is the first New York City mayor in three decades to have no plan whatsoever to help homeless children and families escape homelessness.

Now, with more than 40,000 homeless children and adults crowded into municipal shelters each night and the shelter population on the rise, the time to reverse Mayor Bloomberg's failed policies is long overdue.

As we wrote in our State of the Homeless 2011 report, Mayor Bloomberg and his administration should look to the past and learn the lessons of previous mayors who, at various times, had to confront rising homelessness. Indeed, Mayors Koch, Dinkins, and Giuliani may have little in common, but they did agree on one thing: *The smart, cost-effective, and proven way to help homeless children and families move from costly shelters to long-term, stable homes is by using Federal housing programs and City affordable housing resources*.

Coalition for the Homeless calls on Mayor Bloomberg and other City officials to build on the success of the past and enact the following policies:

- 1. Immediately begin to use "one in three" available public housing apartments and Federal housing vouchers to help homeless families and individuals move from shelters to permanent housing.
- This can be swiftly accomplished by using the existing priority system for both the New York City
 Housing Authority (NYCHA) public housing and voucher waiting lists, which makes households referred
 by the NYC Department of Homeless Services the highest priority applicants.

- In addition, NYCHA should act to restore the separate "emergency priority" for all homeless households that was reduced in 2005.
- 2. In coming years, the City should set aside a significant percentage of City-assisted apartments apartments created or preserved by the NYC Department of Housing Preservation and Development (HPD) for homeless families and individuals.
- This policy would build on the success of Mayor Koch's ten-year "Housing New York" program which allocated 15,000 affordable apartments 10 percent of all housing units created or preserved under the program for homeless New Yorkers.
- Currently Mayor Bloomberg's "New Housing Marketplace" plan allocates only around 4 percent of all City-assisted apartments to homeless people, even at a time of much worse homelessness.
- The City should also allocate a significant share of HPD-administered Federal housing vouchers to help homeless New Yorkers.

For more information, please visit www.coalitionforthehomeless.org.

All nightly shelter census data in this briefing paper is from reports produced by the NYC Department of Homeless Services (DHS). The data in this briefing paper, which is consistent with City homelessness data reported for more than 25 years, is more comprehensive than the more limited data available on the DHS website. Since 2005 the DHS website has, for reasons that have never been explained publicly, excluded data on homeless families and individuals residing in several different types of municipal shelters. For this reason, currently the DHS website's homepage fails to include approximately 1,300 to 1,400 homeless people sleeping each night in municipal shelters, including approximately 200 families (with approximately 600 people) who reside in homeless shelters administered by the NYC Department of Housing Preservation and Development; approximately 370 people residing in DHS shelters for homeless veterans; and approximately 380 people residing each night in DHS "safe haven" shelters, which are restricted to chronically street homeless adults. (Note that the large majority of shelters for veterans and "safe haven" shelters were once included as part of DHS's daily adult shelter census report.) However, note that this briefing paper

does not include data for homeless people sleeping in DHS "stabilization beds," which are also restricted to chronically

street homeless adults; DHS has never publicly released this data, although currently there are approximately 150 to 200 homeless people in "stabilization beds" each night.

² Data for homeless single adults in municipal shelters is from three sources: (1) DHS daily census reports for shelters for homeless single men and women, which have been produced daily by the City since 1982; (2) DHS census reports for shelters for homeless veterans; and (3) DHS census reports for "safe haven" shelters, which are restricted to chronically street homeless adults. (Note that the large majority of shelters for veterans and "safe haven" shelters were once included as part of the DHS daily adult shelter census report. These shelters were "converted" to different service models beginning in 2007 and were then excluded, in various stages, from DHS daily adult shelter census report and from DHS's website.) As noted above, data for homeless single adults does not include data for homeless people sleeping in DHS "stabilization beds," which are also restricted to chronically street homeless adults; DHS has never publicly released this data, although currently there are approximately 150 to 200 homeless people in "stabilization beds" each night.